# A View on Many-Task Big Data Processing: from GPUs to Clouds



November 17, 2013

**Ana Lucia Varbanescu** University of Amsterdam The Netherlands

Alexandru Iosup Delft University of Technology The Netherlands

**Our team: Undergrad** Tim Hegeman, ... **Grad** Yong Guo, Mihai Capota, Bogdan Ghit **Staff** Henk Sips, Dick Epema, **Collaborators**\* Ted Willke (Intel), Claudio Martella (Giraph), Kefeng Deng (NUDT, CN), David Villegas (IBM), ...

\* Not their fault for any mistakes in this presentation. Or so they wish.



### The Reality: The Data Deluge

#### All human knowledge

- Until 2005: 150 Exa-Bytes
- 2010: 1,200 Exa-Bytes

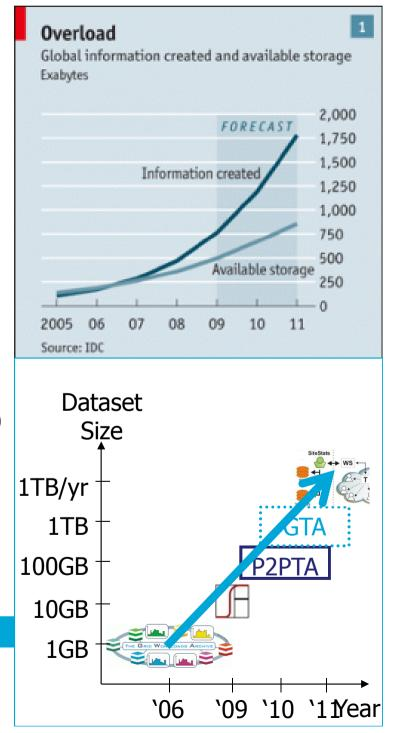
#### Online gaming (Consumer)

- 2002: 20TB/year/game
- 2008: 1.4PB/year/game (only stats)

#### Public archives (Science)

- 2006: GBs/archive
- 2011: TBs/year/archive

2012-2013



### The Hype: The Three "V"s of Big Data When you can, keep *and* process everything

- Volume
  - More data vs. better models
  - Data grows exponentially + iterative mod
  - Analysis in near-real time to extract value
  - Scalable storage and distributed queries
- Velocity
  - Speed of the feedback loop
  - Gain competitive advantage: fast recommendations
  - Identify fraud, predict customer churn faster
- Variety
  - The data can become messy: text, video, audio, etc.
  - Difficult to integrate into applications

#### 2011-2012

Adapted from: Doug Laney, "3D data management", META Group/Gartner report, Feb 2001. <u>http://blogs.gartner.com/doug-laney/files/2012/01/ad949-3D-Data-</u> <u>Management-Controlling-Data-Volume-Velocity-and-Variety.pdf</u>

Too big, too fast, does not comply with traditional DB



Delft

### The Reality: BTWorld, A Simple Use-Case

- BTWorld: a scientific project for collecting and processing time-based data
  - 3<sup>1</sup>/<sub>2</sub> years of monitoring the BitTorrent network
  - Collected 14+ TB of data, 150bn records
- How to process such a dataset?



### **The Science: Which Algorithms?**

- (DONE) Our own survey, related to graph-processing
  - Academic publications (CIKM, ICDE, SIGKDD, SIGMOD, VLDB, CCGRID, HPDC, IPDPS, PPoPP, SC)

 Class	Typical algorithms
General Statistics	Triangulation [36], Diameter [37], BC [38]
Graph Traversal	BFS, DFS, Shortest Path Search
Connected Components	MIS [39], BiCC [40], Reachability [41]
Community Detection	Clustering, Nearest Neighbor Search
 Graph Evolution	Forest Fire Model [1], Preferential Attachment Model [42]
Other	Sampling, Partitioning

(Ongoing) Our practitioner-scientist survey

## http://goo.gl/TJwkTg

Guo, Biczak, Varbanescu, Iosup, Martella, Wi How Well do Graph-Processing Platforms Per An Empirical Performance Evaluation and An

2012-2013

#### Ad: Help us gain this knowledge

http://bit.ly/10hYdIL

### The Science: Dataset sizes? Machines in cluster?

- (DONE) Our own survey, related to graph-processing
  - Academic publications (CIKM, ICDE, SIGKDD, SIGMOD, VLDB, CCGRID, HPDC, IPDPS, PPoPP, SC)

Algorithms	Dataset type	Largest dataset	System
1 other	synthetic	100 KV	1 C
3 others	synthetic	1 MV	1 C
1 other	synthetic	50 BV	300 C
CONN, 3 others	real	39 MV, 1.5 BE	60 C
Dataset size: System siz			16 C
	<10—100s nodes		90 C
	1 other 3 others 1 other CONN, 3 others I Syste	1 other       synthetic         3 others       synthetic         1 other       synthetic         1 other       synthetic         CONN, 3 others       real         I       System size:	AlgorithmsDataset typeLargest dataset1 othersynthetic100 KV3 otherssynthetic1 MV1 othersynthetic50 BVCONN, 3 othersreal39 MV, 1.5 BEISystem size:1 BV

• (Ongoing) Our practitioner-scientist survey

## http://goo.gl/TJwkTg

Guo, Biczak, Varbanescu, Iosup, Martella, Wi How Well do Graph-Processing Platforms Per An Empirical Performance Evaluation and An

Ad: Help us gain this knowledge

### The Data Deluge The Professional World Gets Connected

The State of LinkedIn



2012-2013

Source: Vincenzo Cosenza, The State of LinkedIn, <a href="http://vincos.it/the-state-of-linkedin/">http://vincos.it/the-state-of-linkedin/</a>





1. Introduction to Big Data

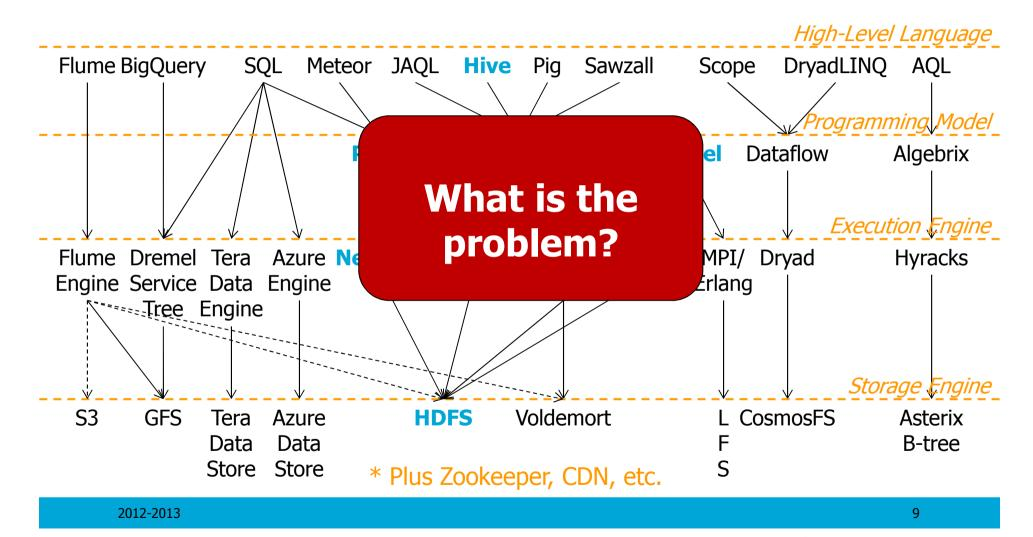
#### 2. Programming Models for Big Data

- 3. Towards a General Many-Task Big-Data Architecture
- 4. Summary



8

### **Programming Models for Big Data: Systems of Systems (Why Big Data is Difficult)**



Adapted from: Dagstuhl Seminar on Information Management in the Cloud, <a href="http://www.dagstuhl.de/program/calendar/partlist/?semnr=11321&SUOG">http://www.dagstuhl.de/program/calendar/partlist/?semnr=11321&SUOG</a>



### The Problem: Monolithic Systems

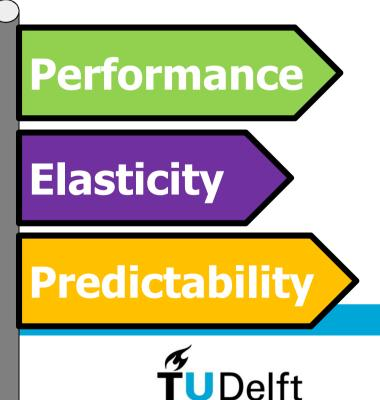
High-Level Language Monolithic **Hive** Highly integrated stack (we forgot 6 decades of sw.eng.) oarammina Mo **MapReduce Model** Fixed set of homogeneous resources (we forgot 2 decades of distrib.sys.) Execution Engine Execution engines do not coexist Hadoop/ (we're running now MPI inside Hadoop Maps, YARN Hadoop jobs inside MPI processes, etc.) Little performance information is exposed (we forgot 4 decades of par.sys.) Storage Engine **HDFS** Pick your stack and you're stuck! (kid-level rhyme)



### Agenda

- 1. Introduction
- 2. Programming Models for Big Data
- 3. Big Data on GPUs and Clouds
  - **1. A General Approach**
  - 2. Performance
  - 3. Elasticity
  - 4. Predictability
- 4. <u>Summary</u>

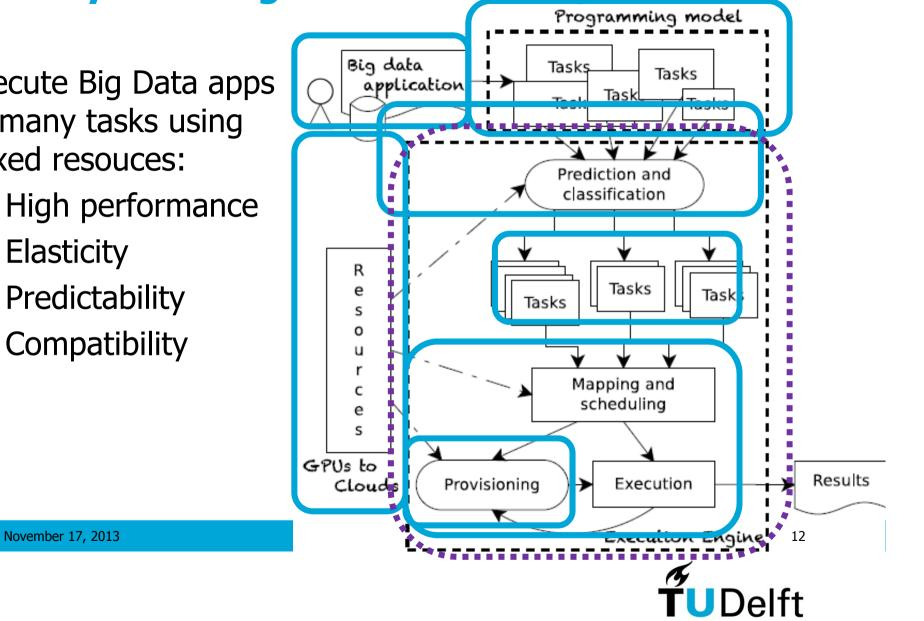
2012-2013



### **A Generic Architecture for** Many-Task Big Data Processing

Execute Big Data apps as many tasks using mixed resouces:

- 1. High performance
- 2. Elasticity
- 3. Predictability
- 4. Compatibility



### **10 Main Challenges in 4 Categories\***

#### **High Performance**

- 1. Parallel architectures and algorithms—support from start
- 2. Heterogeneous platforms—application and data decomposition
- 3. Programmability by portability

#### **Elasticity**

1. Performance and costawareness under elasticity

\* List not

exhaustive

- 2. Portfolio scheduling
- 3. Social awareness

#### **Predictability**

- 1. Modeling
- 2. Benchmarking

#### Compatibility

- 1. Interfacing with the application
- 2. Storage management

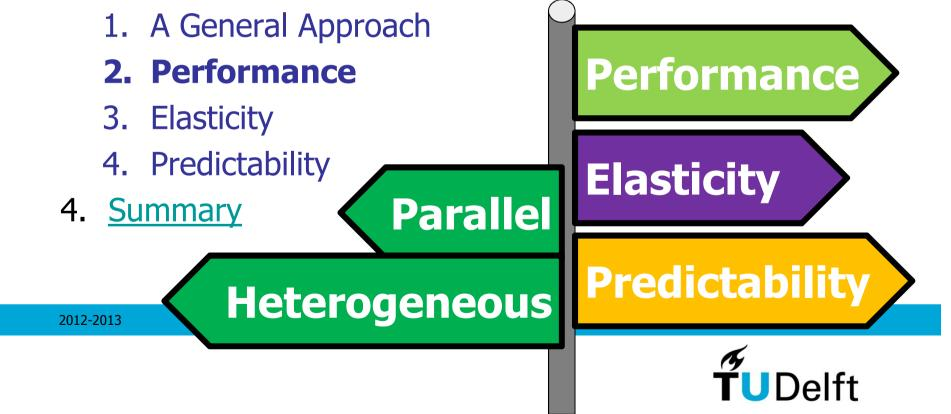
Varbanescu and Iosup, On Many-Task Big Data Processing: from GPUs to Clouds, MTAGS 2013. Proc. of SC13. (invited paper)

Ad: Read our article

### Agenda

- 1. Introduction
- 2. Programming Models for Big Data

#### **3. Big Data on GPUs and Clouds**



#### **Performance: Our Team**



Ana Lucia Varbanescu U. Amsterdam



Jianbin Fang TU Delft



Jie Shen TU Delft



Alexandru Iosup TU Delft

Performance modeling Parallel systems Multi-core systems

Parallel systems Multi-core systems Tianhe/Xeon Phi Performance evaluation Parallel systems Multi-core systems Performance modeling Performance evauluation

November 17, 2013

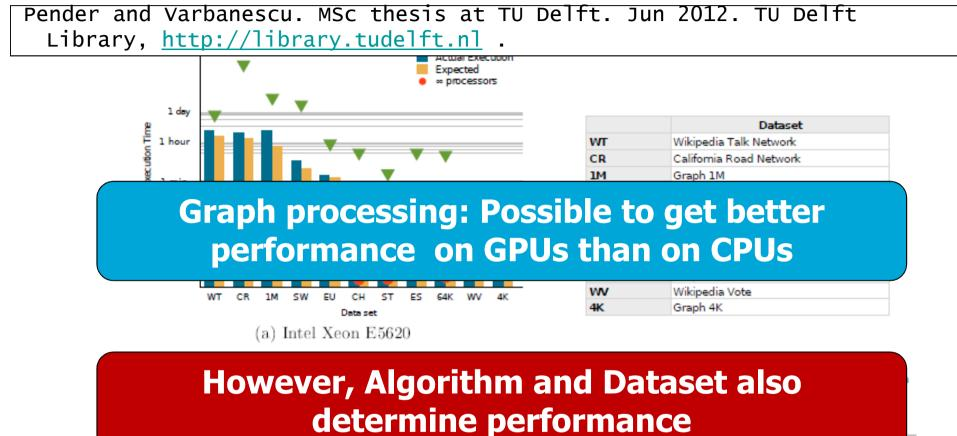


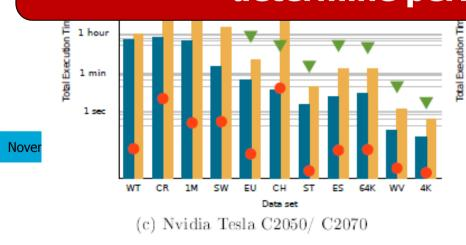
### **Parallel Architectures and Algorithms**

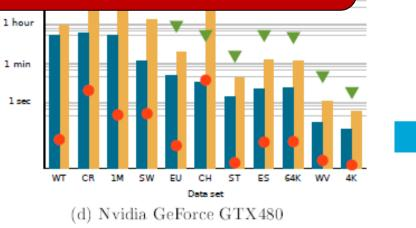
- Unprecedented parallelism
- Instead of first large, sequential code-base, and only then parallelization
- Design and implement novel and efficient parallel algorithms from the beginning ...
- And take into account many-task programming model



#### **GPUs vs CPUs: All-Pairs Shortest Path**

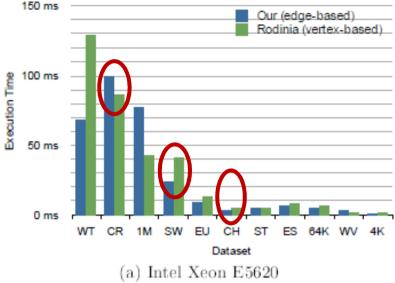




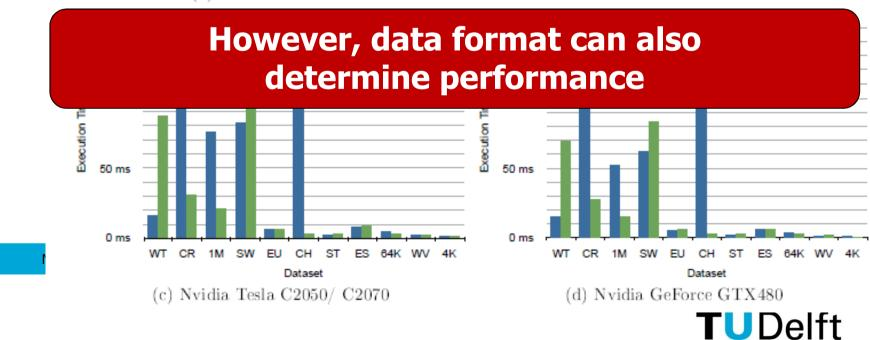


#### **GPUs vs CPUs: BFS vs Data Format, E/V-based**

Pender and Varbanescu. MSc thesis at TU Delft. Jun 2012. TU Delft Library, <u>http://library.tudelft.nl</u>




	Dataset
WT	Wikipedia Talk Network
CR	California Road Network
1M	Graph 1M
SW	Stanford Web Graph
EU	EU Email Communication Network
CH	Chain 100K
ST	Star 100K
ES	Epinions Social Network
64K	Graph 64K
wv	Wikipedia Vote
4K	Graph 4K



### Agenda

- 1. Introduction
- 2. Programming Models for Big Data

#### **3. Big Data on GPUs and Clouds**



### **Heterogeneous Platforms**

- Massive parallelism of modern architectures
- Many task programming model seems suitable to exploit massive parallelism, but ...
- Need to address application (task) and data decomposition



### **Imbalanced Workloads on Fused Architectures**

 Acoustic ray-tracing Fused architecture Headwind • Task + Data parallelism Divide the whole workloads into Emitted rays • A bottom part (on the GPU) 70K • A peak part (on the multi-core CPU) multi-core CPU(s) and GPU(s) perimental results 10x better performance than traditional \* 60K Peak 50K multi-core CPU(s) and GPU(s) 40K Experimental results 30K 20K Bottom 10K Auto-tuned soft real-time approaching 0 ID<sub>max</sub> 400 0 200 hard real-time: ~30 ms Ray ID 21

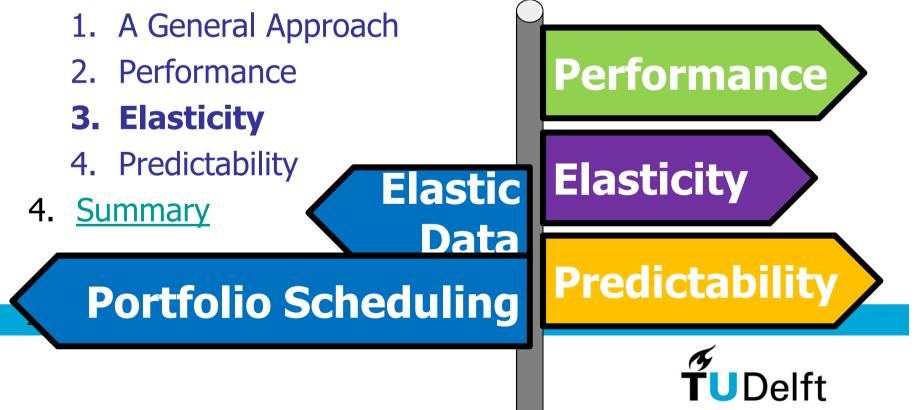
November 17, 2013

Shen et al. . Glinda: A Framework for Accelerating Imbalanced Applications on Heterogeneous Platforms. CF'13.

### Agenda

- 1. Introduction
- 2. Programming Models for Big Data

#### **3. Big Data on GPUs and Clouds**



### **Elasticity: Our Team**



Alexandru Iosup TU Delft

Provisioning

Allocation

Elasticity

Portfolio Scheduling

Isolation Multi-Tenancy

November 17, 2013



Dick Epema TU Delft

Provisioning Allocation Koala



Kefeng Deng NUDT



Bogdan Ghit TU Delft

Provisioning Allocation Koala



Orna Agmon-Ben Yehuda ng Technion

Portfolio Scheduling Elasticity, Utility



Athanasios Antoniou TU Delft

Provisioning Allocation Isolation Utility



David Villegas FIU/IBM

Elasticity, Utility



23

#### Elasticity, Performance and Cost-Awareness Why Dynamic Data Processing Clusters?

- Improve resource utilization
  - Grow when the workload is too heavy
  - Shrink when resources are idle
- Fairness across multiple data processing clusters
  - Redistribute idle resources
  - Allocate resources for new MR clusters



Isolation

- Performance
- Failure
- Data
- Version

Ghit and Epema. Resource Management for Dynamic MapReduce Clusters in Multicluster Systems. MTAGS 2012. Best Paper Award.

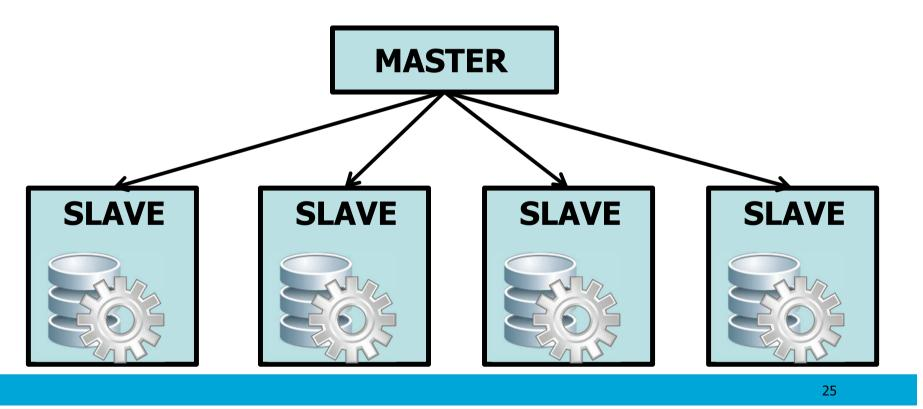


### **MapReduce Overview**

- MR cluster
  - Large-scale data processing
  - > Master-slave paradigm

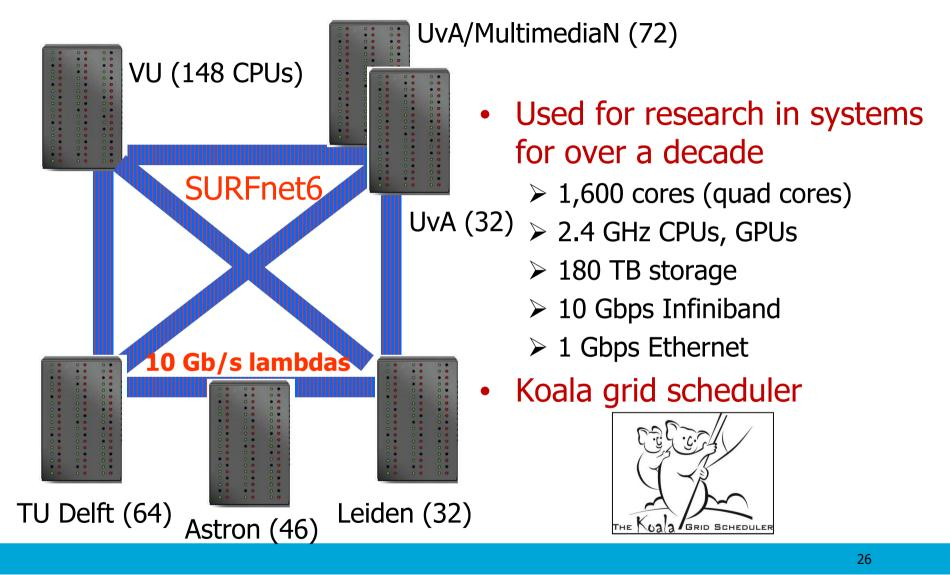
#### • Components

- Distributed file system (storage)
- MapReduce framework (processing)

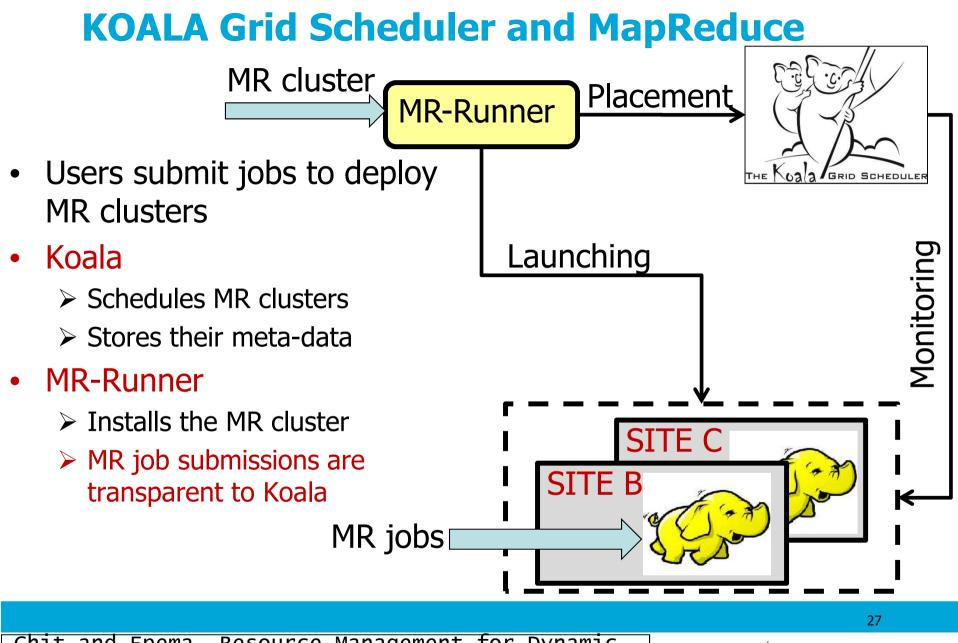




### **The DAS-4 Infrastructure**





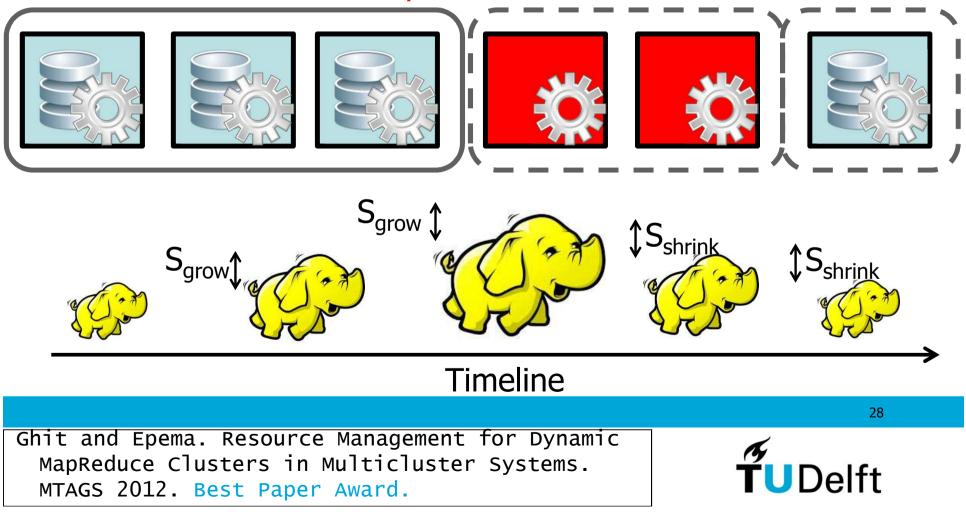


Ghit and Epema. Resource Management for Dynamic MapReduce Clusters in Multicluster Systems. MTAGS 2012. Best Paper Award.



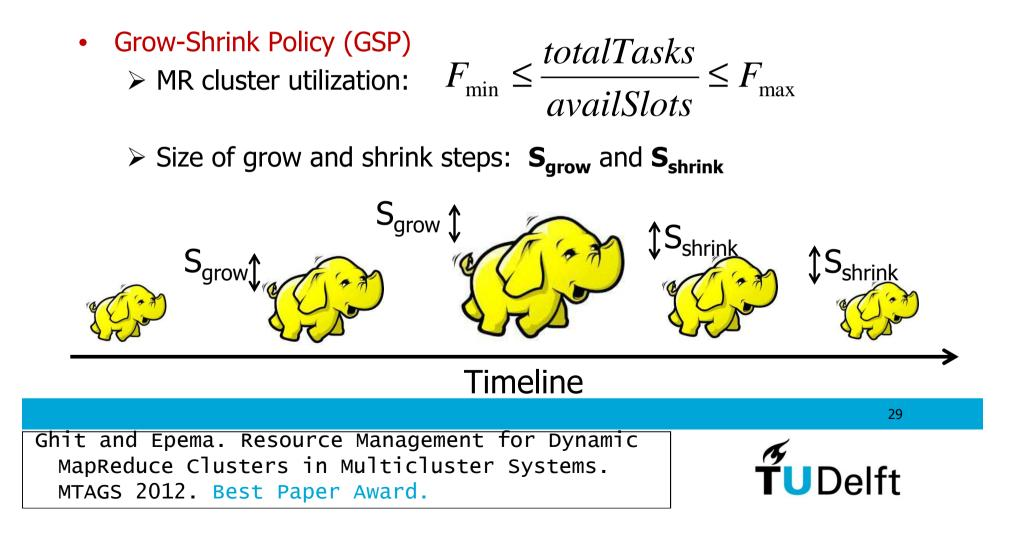
### **Elastic MapReduce, TUD version**

- Two types of nodes
  - Core nodes: TaskTracker and DataNode
  - Transient nodes: only TaskTracker



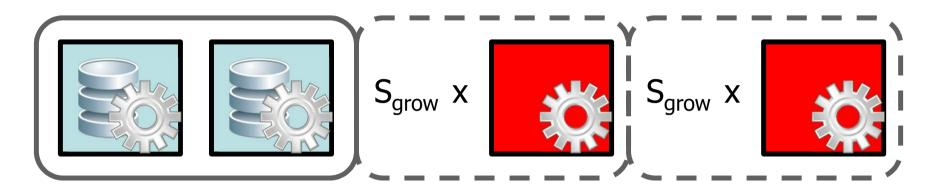
### **Resizing Mechanism**

- Two-level provisioning
  - Koala makes resource offers / reclaims
  - MR-Runners accept / reject request




### **Baseline Policies**

• Greedy-Grow Policy (GGP)—only grow with transient nodes:



• Greedy-Grow-with-Data Policy (GGDP)—grow, core nodes:



Ghit and Epema. Resource Management for Dynamic MapReduce Clusters in Multicluster Systems. MTAGS 2012. Best Paper Award.



30

#### Setup

- 98% of jobs @ Facebook take less than a minute
- Google reported computations with TB of data
- DAS-4
- Two applications: Wordcount and Sort

#### <u>Workload 1</u>

- Single job
- 100 GB
- Makespan

#### Workload 2

- Single job
- 40 GB, 50 GB
- Makespan

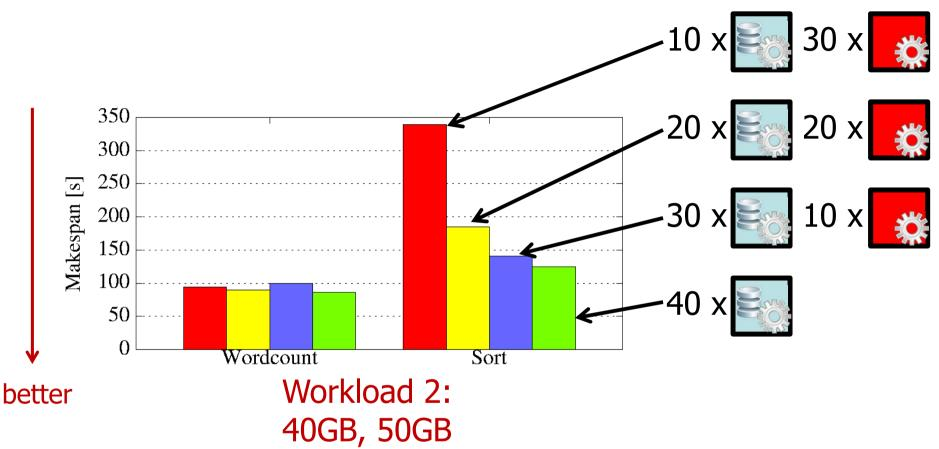
#### Workload 3

- Stream of 50 jobs
- 1 GB  $\rightarrow$  50 GB
- Average job execution time

Ghit and Epema. Resource Management for Dynamic MapReduce Clusters in Multicluster Systems. MTAGS 2012. Best Paper Award.



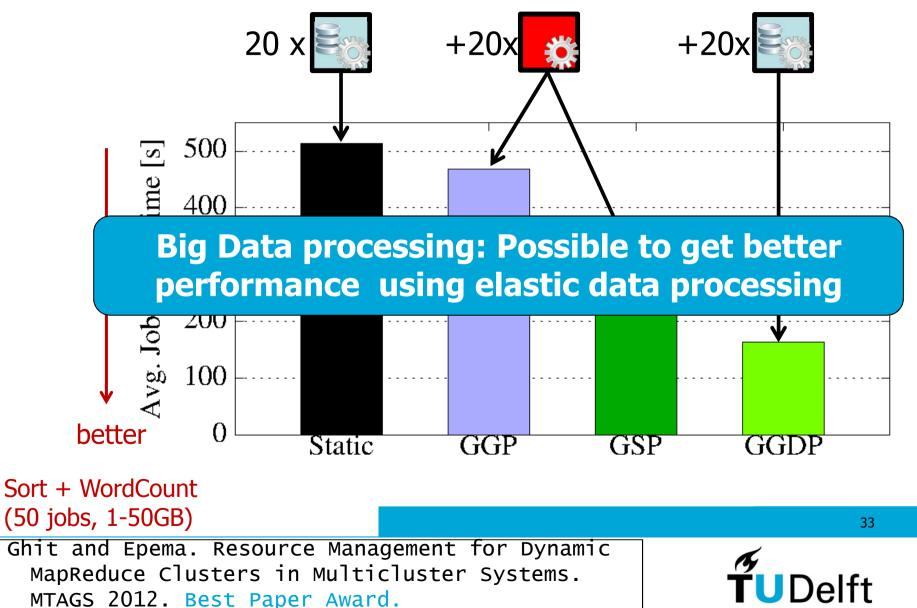
#### **Transient Nodes**



• Wordcount scales better than Sort on transient nodes

Ghit and Epema. Resource Management for Dynamic MapReduce Clusters in Multicluster Systems. MTAGS 2012. Best Paper Award.


### **Performance of Resizing using Static, Transient, and Core Nodes**



### Agenda

- 1. Introduction
- 2. Programming Models for Big Data

#### **3. Big Data on GPUs and Clouds**



#### Elasticity, Portfolio Scheduling Why Portfolio Scheduling?

#### Old scheduling aspects

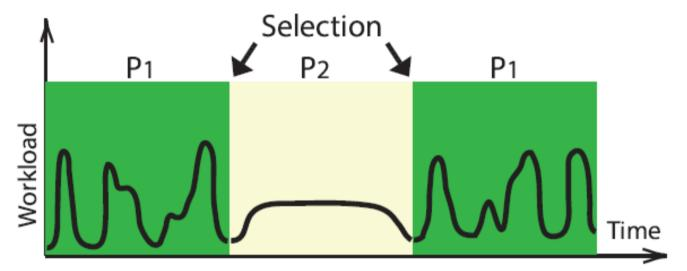
- Hundreds of approaches, each targeting specific conditions—which to choose? How to configure?
- No one-size-fits-all policy

#### • New scheduling aspects

- New workloads, e.g., pretty much all Big Data
- New data center architectures
- New cost models, e.g., moving workloads to IaaS clouds
- Developing a scheduling policy is risky and ephemeral
- Selecting a scheduling policy is risky and difficult

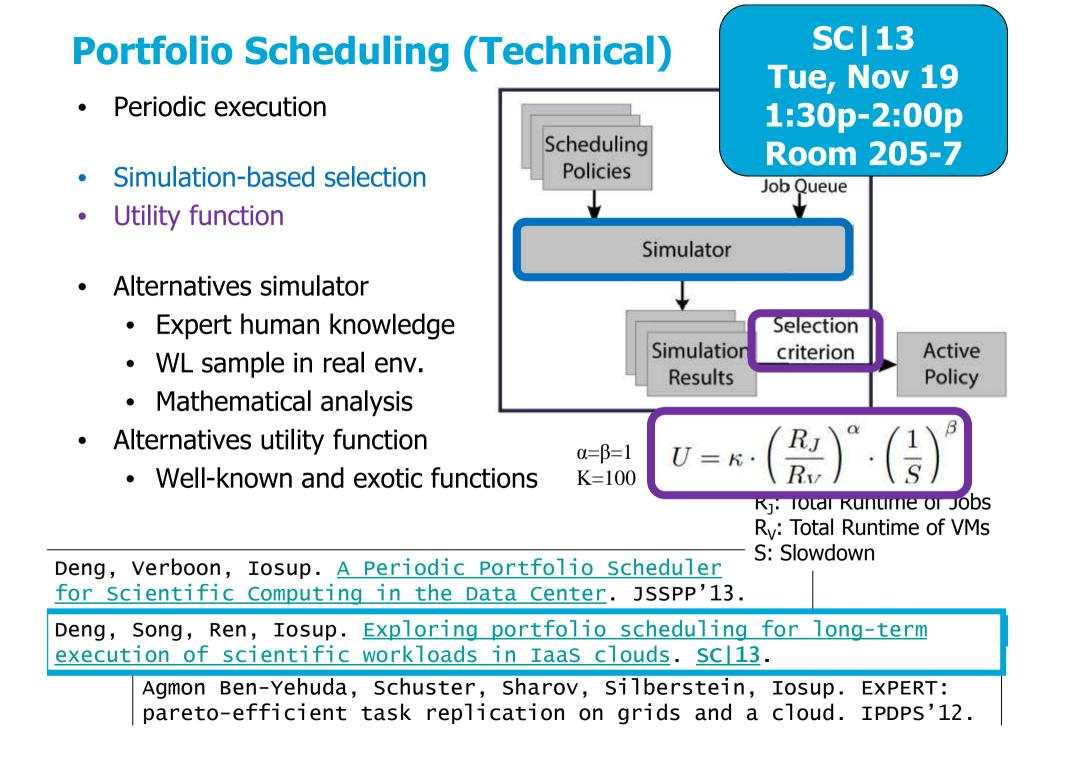


### What is Portfolio Scheduling? In a Nutshell, for Elastic Big Data Processing



- Create a set of scheduling policies
  - Resource provisioning and allocation policies
- Online selection of the active policy, at important moments
  - Periodic selection, for example
- Same principle for other changes: pricing model, system, ...





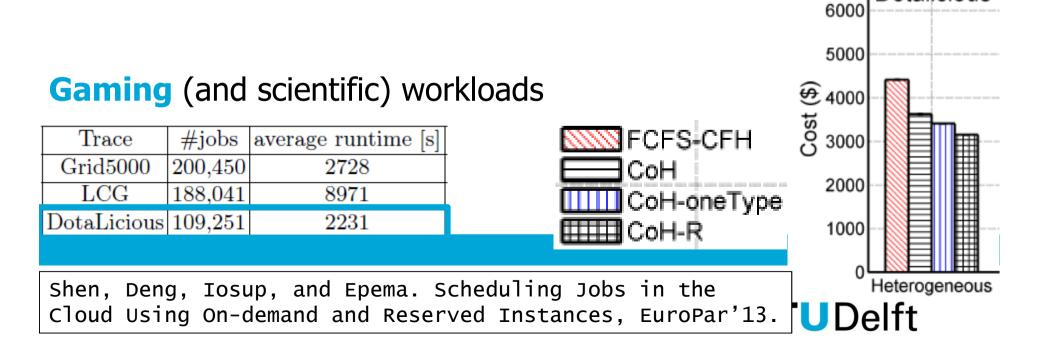
### **Portfolio Scheduling for Online Gaming** (also for Scientific Workloads)

- **CoH** = <u>C</u>loud-based, <u>o</u>nline, <u>Hybrid</u> scheduling
  - Intuition: keep rental cost low by finding good mix of machine configurations and billing options, use on-demand cloud VMs
  - Main idea: run *both* solver of an Integer Programming Problem and various heuristics, pick best schedule periodically (at deadline)

7000

Dotalicious

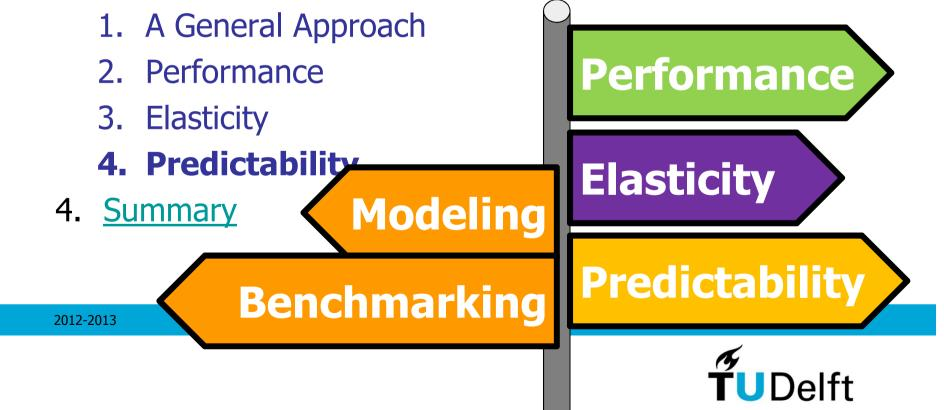
• Additional feature: Can use **reserved cloud instances** 



# Agenda

- 1. Introduction
- 2. Programming Models for Big Data

### **3. Big Data on GPUs and Clouds**



### **Predictability: Our Team**



Alexandru Iosup TU Delft Modeling Benchmarking



Dick Epema TU Delft Modeling Benchmarking



Bogdan Ghit TU Delft Modeling Benchmarking



Ana Lucia Varbanescu U. Amsterdam Graph processing Benchmarking



Claudio Martella VU Amsterdam All things Giraph

November 17, 2013



Mihai Capota TU Delft Big Data apps Benchmarking



Yong Guo TU Delft Graph processing Benchmarking



Marcin Biczak TU Delft Cloud Computing Performance Eval. Development

40



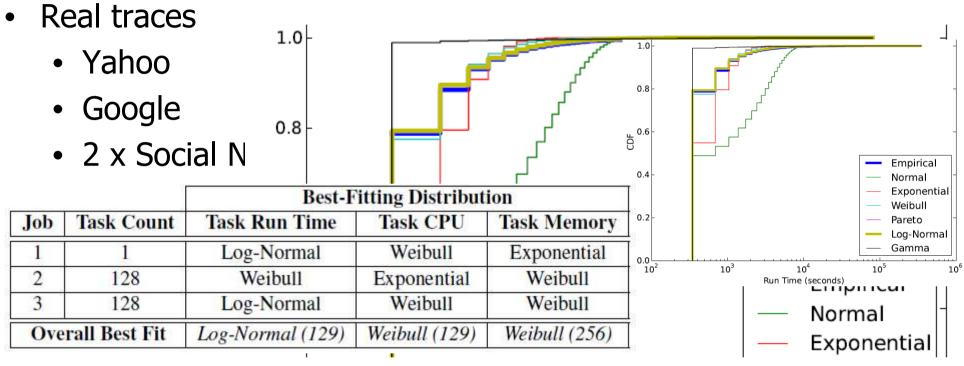
Graphitti http://www.pds.ewi.tudelft.nl/graphitti/

# Modeling

- Characterization of big data applications, both algorithm and dataset
- Characterization of system
- Model performance or any other attribute as function of algorithm, data, data processing model, and (transient) resource substrate



### When Long-Term Traces Exist Our Statistical MapReduce Models



			Map/Reduce	Sign.	Indirect	
Model	Tasks	Correlation	Modeled	Level	Distr. Sel.	
Complex Model	Indirect	Run time – Disk	Separately	0.05	Best fits	
Relaxed Complex Mode	I Indirect	Run time – Disk	Separately	0.02	All fits	
Safe Complex Model	Direct	Run time – Disk	Separately	0.05	-	
Simple Model	Direct	_	Together	0.05	_	
de Ruiter and Iosup. A workload model for MapReduce. MSc thesis at TU Delft. Jun 2012. Available online via TU Delft Library, http://library.tudelft.nl .						

### The BTWorld Use Case (When Long-Term Traces Do Not Exist) Collected Data

- BitTorrent: swarms of people sharing files
  - 100M users
  - At some point 35% of total internet traffic
- Data-driven project: data first, ask questions later
- Over 14TB of data, 1 file/tracker/sample
- Timestamped, multi-record files
  - Hash: unique id for file
  - Tracker: unique id for tracker
  - Information per file: seeders, leechers

Wojciechowski, Capota, Pouwelse, and Iosup. BTWorld: Towards observing the global BitTorrent file-sharing network. HPDC 2010

### The BTWorld Use Case (When Long-Term Traces Do Not Exist) Analyst Questions

- How does the number of peers evolve over time?
- How long are files available?
- Did the legal bans and tracker take-downs impact BT?
- How does the location of trackers evolve over time?
- Etc.

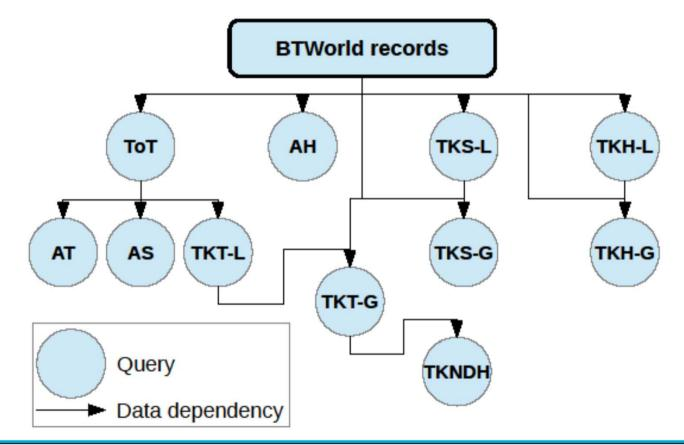
These questions need to be translated into queries



Hegeman, Ghit, Capotã, Hidders, Epema, Iosup. <u>The BTWorld</u> <u>Use Case for Big Data Analytics: Description, MapReduce</u> <u>Logical Workflow, and Empirical Evaluation</u>.IEEE BigData'13

# MapReduce-based Workflow for the BTWorld Use Case **Overview**

Complex workflow with inter-query dependencies



Hegeman, Ghit, Capotã, Hidders, Epema, Iosup. <u>The BTWorld</u> <u>Use Case for Big Data Analytics: Description, MapReduce</u> <u>Logical Workflow, and Empirical Evaluation</u>.IEEE BigData'13

### MapReduce-based Workflow for the BTWorld Use Case Query Diversity

- Queries use different operators, stress different parts of system
- Workflow is **not** modeled well by singleapplication benchmarks

Global Top K Trackers (TKT-G):

SELECT \* FROM logs NATURAL JOIN ( SELECT tracker FROM TKTL GROUP BY tracker ORDER BY MAX(sessions) DESC LIMIT k);

Active Hashes (AH):


SELECT timestamp, COUNT(DISTINCT(hash)) FROM logs GROUP BY timestamp;

Hegeman, Ghit, Capotã, Hidders, Epema, Iosup. <u>The BTWorld</u> <u>Use Case for Big Data Analytics: Description, MapReduce</u> <u>Logical Workflow, and Empirical Evaluation</u>.IEEE BigData'13

# Agenda

- 1. Introduction
- 2. Programming Models for Big Data

### **3. Big Data on GPUs and Clouds**



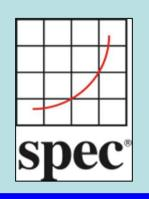
# Benchmarking

- From single kernel or solitary-kernel suite to ...
   Big Data processing workflow
- Derived from modeling ... Intra-query, intra-job, and inter-job data dependencies
- Can benchmarking be
  - Realistic?
  - Cost- and time-effective?
  - Fair?



# **SPEC Research Group (RG)**

The Research Group of the Standard Performance Evaluation Corporation





### **Mission Statement**

Provide a platform for collaborative research efforts in the areas of computer benchmarking and quantitative system analysis

 Provide metrics, tools and benchmarks for evaluating early prototypes and research results as well as fullblown implementations

 Foster interactions and collaborations btw. industry and academia

Ad: Join us!

More information: <u>http://research.spec.org</u>



# **Our Method**

A benchmark suite for performance evaluation of graph-processing platforms

- 1. Multiple Metrics, e.g.,
  - Execution time
  - Normalized: EPS, VPS
  - Utilization
- 2. Representative graphs with various characteristics, e.g.,

http://bit.ly/10hYdIU

Gra

- Size
- Directivity
- Density
- 3. Typical graph algorithms, e.g.,
  - BFS
  - Connected components

November 17, 2013

Guo, Biczak, Varbanescu, Iosup, Martella, Willke. How Well do Graph-Processing Platforms Perform? An Empirical Performance Evaluation and Analysis

### **Benchmarking suite Data sets**

Graphs	# V	# E	<b>d</b> (×10 <sup>-5</sup> )	$\bar{\mathbf{D}}$	Size	Directivity
Amazon	262.1 K	1.2 M	1.8	4.7	18 MB	directed
WikiTalk	2.4 M	5.0 M	0.1	2.1	87 MB	directed
KGS	293.3 K	16.6 M	38.5	112.9	210 MB	undirected
Citation	3.8 M	16.5 M	0.1	4.4	297 MB	directed
DotaLeague	61.2 K	50.9 M	2,719.0	$1,\!663.2$	$655 \mathrm{MB}$	undirected
Synth	2.4 M	64.2 M	2.2	53.6	964 MB	undirected
Friendster	65.6 M	<sup>1.8</sup> B	0.1	55.1	31 GB	undirected





••

Giraph

# **Benchmarking suite Platforms and Process**

• Platforms







the graph database

Neo4j



- Evaluate baseline (out of the box) and tuned performance
- Evaluate performance on fixed-size system
- Future: evaluate performance on elastic-size system
- Evaluate scalability

#### November 17, 2013

# http://bit.ly/10hYdIU

Guo, Biczak, Varbanescu, Iosup, Martella, Willke. How Well do Graph-Processing Platforms Perform? An Empirical Performance Evaluation and Analysis

# **Experimental setup**

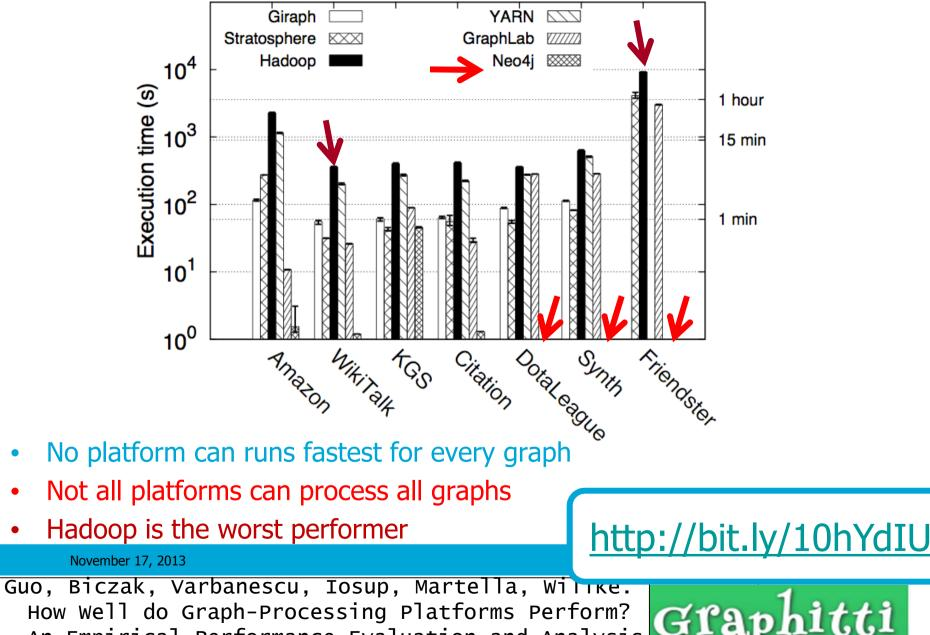
- Size
  - Most experiments take 20 working nodes
  - Up to 50 working nodes



- DAS4: a multi-cluster Dutch grid/cloud
  - Intel Xeon 2.4 GHz CPU (dual quad-core, 12 MB cache)
  - Memory 24 GB
  - 10 Gbit/s Infiniband network and 1 Gbit/s Ethernet network
  - Utilization monitoring: Ganglia
- HDFS used here as distributed file systems

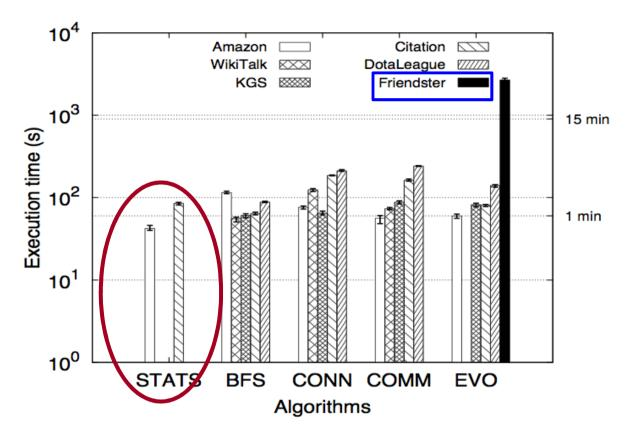


### **BFS: results for all platforms, all data sets**



An Empirical Performance Evaluation and Analysis

# **Giraph: results for all algorithms, all data sets**



- Storing the whole graph in memory helps Giraph perform well
- Giraph may crash when graphs or messages become larger November 17, 2013

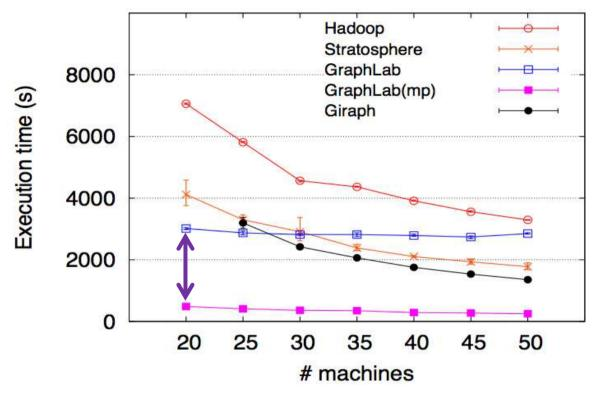
Guo, Biczak, Varbanescu, Iosup, Martella, Willke. How Well do Graph-Processing Platforms Perform? An Empirical Performance Evaluation and Analysis 55

Gra

http://bit.ly/10hYdIU

# Horizontal scalability: BFS on Friendster (31 GB)





- Using more computing machines can reduce execution time
- Tuning needed for horizontal scalability, e.g., for GraphLab, split large input files into number of chunks equal to the number of machines

November 17, 2013	56
Guo, Biczak, Varbanescu, Iosup, Martella, Willke. How Well do Graph-Processing Platforms Perform? An Empirical Performance Evaluation and Analysis	Graphitti

# Additional Overheads Data ingestion time

- Data ingestion
  - Batch system: one ingestion, multiple processing
  - Transactional system: one ingestion, one processing

http://bit.ly/10hYdIU

• Data ingestion matters even for batch systems

	Amazon	DotaLeague	Friendster
HDFS	1 second	7 seconds	5 minutes
Neo4J	4 hours	6 <b>days</b>	n/a

November 17, 2013	57
Guo, Biczak, Varbanescu, Iosup, Martella, Willke. How Well do Graph-Processing Platforms Perform? An Empirical Performance Evaluation and Analysis	Graphitti

# **Conclusion and ongoing work**

- Performance is f(Data set, Algorithm, Platform, Deployment)
- Cannot tell yet which of (Data set, Algorithm, Platform) the most important (also depends on Platform)
- Platforms have their own drawbacks
- Some platforms can scale up reasonably with cluster size (horizontally) or number of cores (vertically)

http://bit.lv/10hYdIL

Gr

- Ongoing work
  - Benchmarking suite
  - Build a performance boundary model
  - Explore performance variability

November 17, 2013

Guo, Biczak, Varbanescu, Iosup, Martella, Wilike. How Well do Graph-Processing Platforms Perform? An Empirical Performance Evaluation and Analysis

# Korslar Take-Home Message

- Programming Models for Big Data
  - Big data programming models have ecosystems
  - Pick your stack and you're stuck!
  - Many trade-offs, many programming models, many problems

### A Generic Big-Data Processing System

- Looking at Execution Engine
- Performance challenges: parallel from the beginning, fused architectures
- Elasticity challenges: elastic data processing, portfolio scheduling, etc.
- Pedictability challenges: modeling, benchmarking, etc.
- ...
- Conclusion: a thousand flowers already bloomed, through our general approach they may become fruitful

November 17, 2013

<u>tp://www.flickr.com/photos/dimitrisotiropoulos/5904766418</u>



# Thank you for your attention! Questions? Suggestions? Observations?

More Info:



- http://www.st.ewi.tudelft.nl/~iosup/research.html
- http://www.st.ewi.tudelft.nl/~iosup/research\_cloud.html
- http://www.pds.ewi.tudelft.nl/

# **Alexandru Iosup**

Do not hesitate to contact me...

A.Iosup@tudelft.nl http://www.pds.ewi.tudelft.nl/~iosup/ (or google "iosup") Parallel and Distributed Systems Group Delft University of Technology

Survey Big Data Usage

http://goo.gl/TJwkTg



60

### **Reading Material**

#### • Programming Models for Big Data

- Jeffrey Dean, Sanjay Ghemawat: MapReduce: Simplified Data Processing on Larg
- Jeffrey Dean, Sanjay Ghemawat: MapReduce: a flexible data processing tool. Con
- Matei Zaharia, Andy Konwinski, Anthony D. Joseph, Randy Katz, and Ion Stoica. 2008. Improving MapReduce
  performance in heterogeneous environments. In Proceedings of the 8th USENIX conference on Operating systems
  design and implementation (OSDI'08). USENIX Association, Berkeley, CA, USA, 29-42.
- Matei Zaharia, Dhruba Borthakur, Joydeep Sen Sarma, Khaled Elmeleegy, Scott Shenker, Ion Stoica: Delay scheduling: a simple technique for achieving locality and fairness in cluster scheduling. EuroSys 2010: 265-278
- Tyson Condie, Neil Conway, Peter Alvaro, Joseph M. Hellerstein, Khaled Elmeleegy, Russell Sears: MapReduce Online. NSDI 2010: 313-328
- Grzegorz Malewicz, Matthew H. Austern, Aart J. C. Bik, James C. Dehnert, Ilan Horn, Naty Leiser, Grzegorz Czajkowski: Pregel: a system for large-scale graph processing. SIGMOD Conference 2010: 135-146
- Dominic Battré, Stephan Ewen, Fabian Hueske, Odej Kao, Volker Markl, Daniel Warneke: Nephele/PACTs: a programming model and execution framework for web-scale analytical processing. SoCC 2010: 119-130

Pender and Varbanescu. MSc thesis at TU Delft. Jun 2012. TU Delft Library, <u>http://library.tudelft.nl</u> .

Shen et al. Glinda: A Framework for Accelerating Imbalanced Applications on Heterogeneous Platforms. CF'13.

Guo, Biczak, Varbanescu, Iosup, Martella, Wi How Well do Graph-Processing Platforms Per An Empirical Performance Evaluation and An

http://bit.ly/10hYdIU

Hegeman et al. <u>The BTWorld Use Case for Big Data Analytics: Description, MapReduce</u> <u>Logical Workflow, and Empirical Evaluation</u>.IEEE BigData'13.

Deng, Song, Ren, Iosup. <u>Exploring portfolio scheduling for long-term</u> <u>execution of scientific workloads in IaaS clouds</u>. <u>SC|13</u>.

### SC | 13 Tue, Nov 19 1:30p-2:00p Room 205-7